



Our Mission:

To enhance the quality of lives of underprivileged women and children by supporting programs in the fields of **primary**healthcare and education.









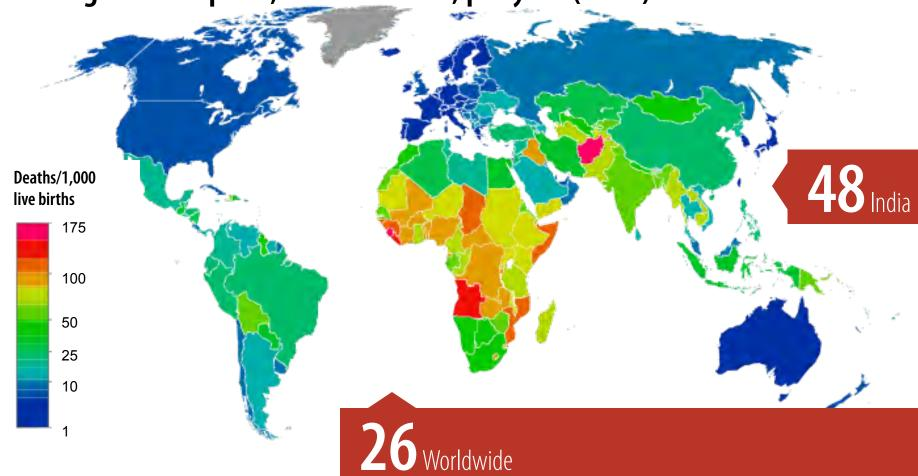




Infant Mortality Rate



Average deaths per 1,000 live births, per year (2010)



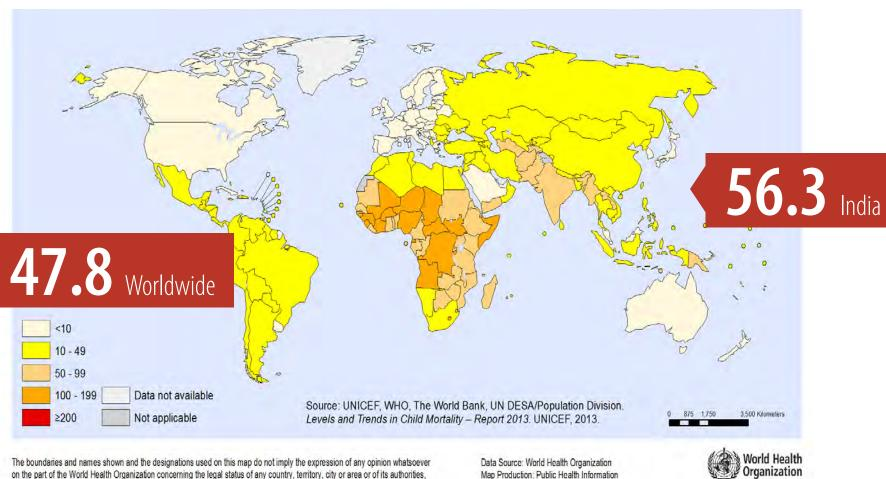




Under 5 Years Mortality Rate



Average deaths per 1,000 under age 5 (2012)



on the part of the World Health Organization concerning the legal status of any country, territory, city or area or of its authorities, or concerning the delimitation of its frontiers or boundaries. Dotted and dashed lines on maps represent approximate border lines for which there may not yet be full agreement.

and Geographic Information Systems (GIS) World Health Organization



© WHO 2013. All rights reserved.







Infant Mortality Rate India

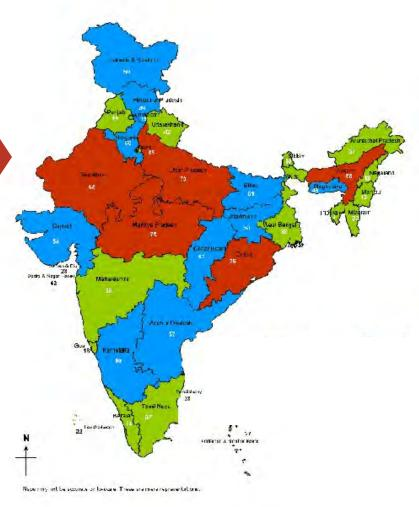
Average deaths per 1,000 live births

Areas such as **Rajasthan** as high as 80

— WORSE THAN AVERAGE <65

__ AVERAGE **50-65**

= BETTER THAN AVERAGE > 50

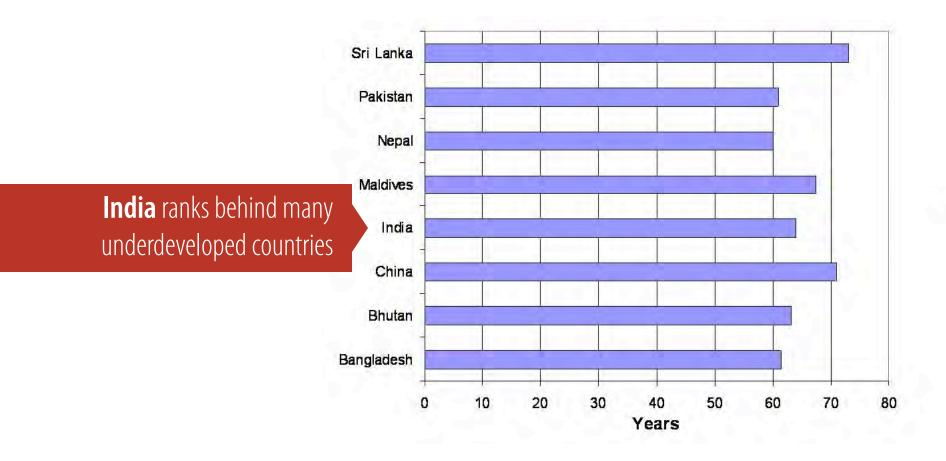






Life Expectancy at Birth










Incomprehensible

Can we do something?





Over **1,000,000,000** under age 5 die yearly . . .

More than **50,000** people perished in India from natural disasters





Some Proven Facts



Infant Mortality Rate*

Ranges from **62** in Madhya Pradesh to **10** in Goa (average 47)

Institutional Deliveries %

Ranges from 100% in Kerala to 12% in Nagaland (average for India is 41%)

Vaccination Coverage %

Ranges from 81% in Tamilnadu to 32% in Assam

Literacy Rate %

Ranges from 100% in Kerala to 58% Jharkhand

Maternal Mortality Rate**

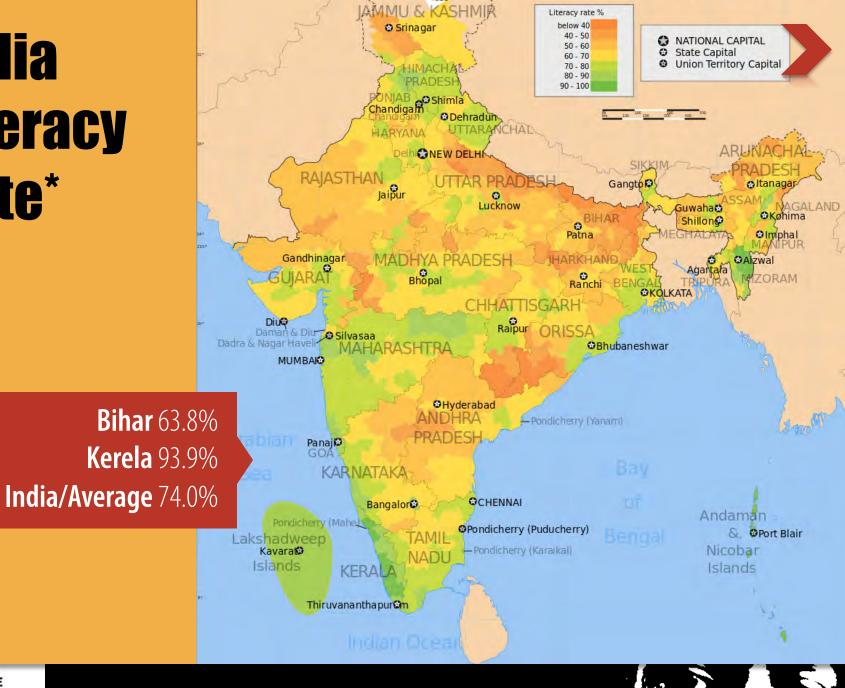
Ranges from **390** in Assam to **81** in Kerala (India overall 212)

*Infant Mortality Rate (IMR) measures death rate during the first year of life per 1,000 **Maternal Mortality Rate (MMR) measures number of women aged 15-49 years dying due to maternal causes per 100,000 live births





India **Literacy** Rate*







Who is Left Out in Modernization?



Infant Mortality

Madhya Pradesh, Odhisa, Assam, Rajasthan, Bihar

Institutional Deliveries

Nagaland, Chatisgarh, Jharkhand, Uttar Pradesh, Bihar

Vaccination

Nagaland, Uttar Pradesh, Rajasthan, Arunachal Pradesh, Assam

Literacy

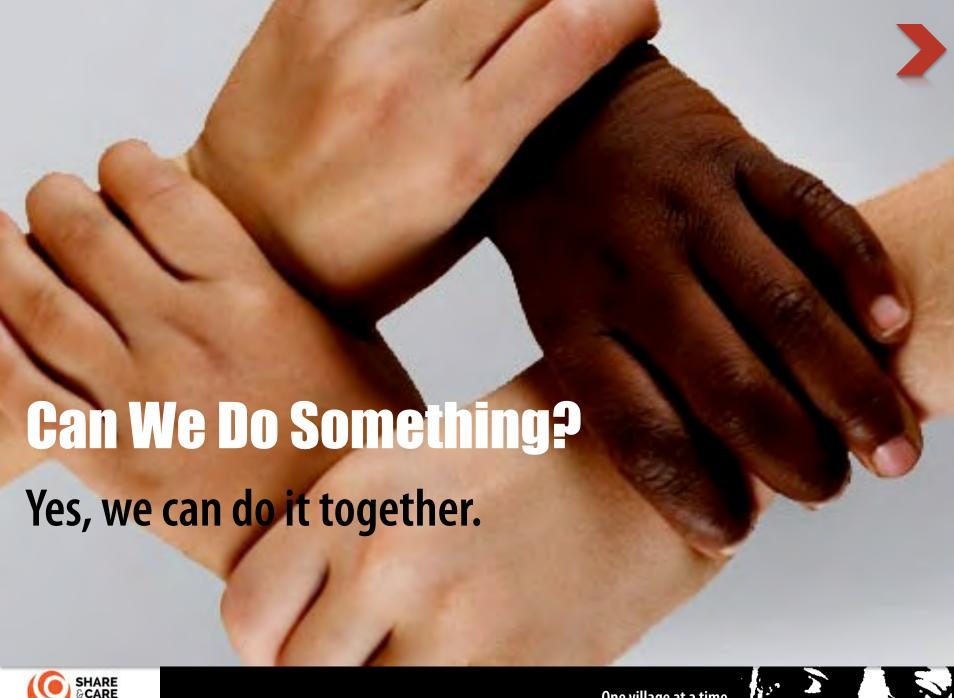
Bihar, Arunachal Pradesh, Rajasthan, Jharkhand, Andhra Pradesh

Maternal Mortality

Assam, Uttar Pradesh, Madhya Pradesh/ Chhatisgarh, Bihar, Odhisa







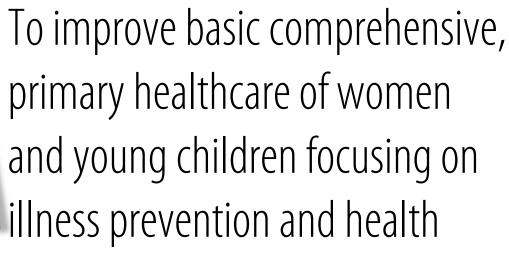


Healthcare 2 Unreached (H2U)



A Share and Care Foundation Signature Program

Mission:



education in the socioeconomically-challenged rural/semi-urban areas having little or no infrastructure.





Decisive Factors

for Healthcare 2 Unreached

- High infant mortality rate
- High maternal mortality rate
- Low rate of institutional deliveries
- Low immunization rate
- No healthcare center
- Low literacy rate
- High rural/semi-urban population
- Low income levels





Key Criteria

for Healthcare 2 Unreached

Infant Mortality

60 or more deaths per 1,000 live birth

Immunization

50% or less of those under age 5

Literacy Rate

65% or less

Healthcare Facility

None within 5 miles, hospital within 10 miles

Education

65% or more women, 7th grade education or less

Rural/Semi-Urban

60% or more of population

Infrastructure

Predominantly mud access roads

Other

Scarce water, sewer, electricity



What We Do




• **Immunization** of pregnant women, children age 5 and under


Healthcare education

Primary healthcare

Prenatal care







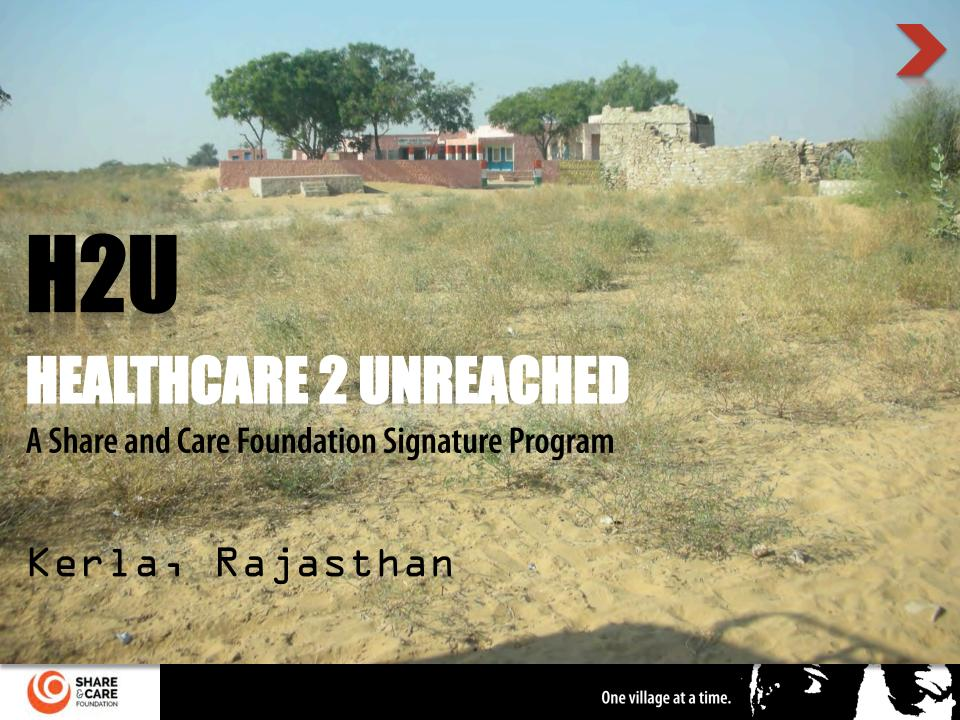
Partnership





Yours and Ours with proven-history Approved NGOs





Healthcare 2 Unreached











Healthcare 2 Unreached











First Year Results

Healthcare 2 Unreached

Infant Mortality Rate

From **79** down to **0**

Immunization (Infant)

From **13%** to **55%**

Vaccination (1-5)

From **8%** to **22%**

Institutional Deliveries

9

Health Care

3,500 patients

Prenatal Visits

206

Healthcare Education

5,000+



